

# Inductor for Digital Amplifier VSD0910C Series



#### **Outline:**

- 2 in 1 construction saves PCB mounting area.
- Magnetic shielded structure, excellent resistance to electromagnetic interference.
- Improving sound quality by using Oxygen Free Copper (OFC) wire.
- Wide temperature and low power consumption material, low core loss.

#### Features:

- Core material: Ferrite.
- Environmental: RoHS compliant, halogen free.
- Weight: 5.20g
- Moisture Sensitivity Level (MSL) 1 (Unlimited floor life at <30°C / 85% relative humidity)</li>
- Operating temperature range: -55°C~+155°C (Including coil's own temperature rise).
- Storage temperature range: -55°C~+155°C

### Application:

- Audiovisual: TV and Monitor, Mini component, AV amplifier, Amplifier for professional.
- Automotive: Car Autio, Car Navigation.
- Home Electronics: Games.
- Others: Power Supply.

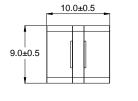
### 1 Electrical Characteristics

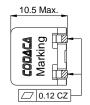
Part No.	Inductance (1-2)/(3-4) (µH) ※1	D.C.R. (1-2)/(3-4) (mΩ)		Isat (1-2)/(3-4) (A) ※2	Irms (1-2)/(3-4) (A) ※3
	±15%	Typical	Max.	Typical	Typical
VSD0910C-3R3L	3.30	7.70	9.20	10.6	8.50
VSD0910C-100L	10.0	24.5	28.2	6.10	4.70

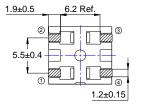
#### All data is tested on 25°C ambient temperature

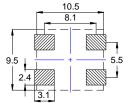
- 1. Inductance measure condition at 100kHz,1.0V.
- 2. Isat: the actual value of DC current when the inductance decrease 25% of its initial value.
- 3. Irms: the actual value of DC current when the temperature rise is ΔT40°C (Ta=25°C).

# 2 Product Dimensions (mm)







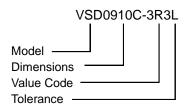




Reference Land Pattern

Schematic

## 3 How to Order

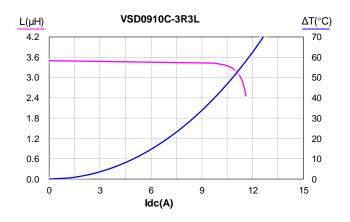


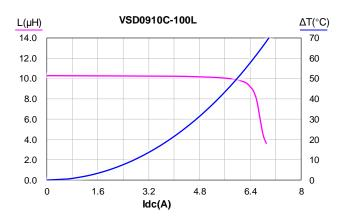
TEL: +86 755 89585372 http://www.codaca.com



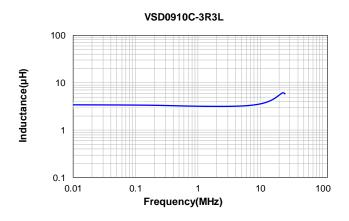
# Inductor for Digital Amplifier VSD0910C Series

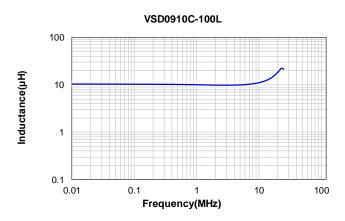
### 4 Saturation Current vs Temperature Rise Current Curve



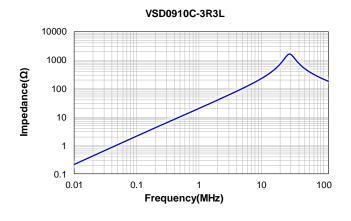


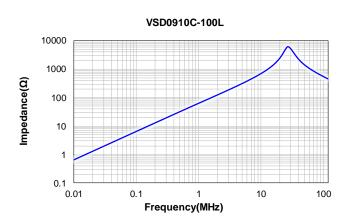
## 5 Inductance vs Frequency Curve





### 6 Impedance vs Frequency Curve





CODACA ELECTRONIC CO., LTD

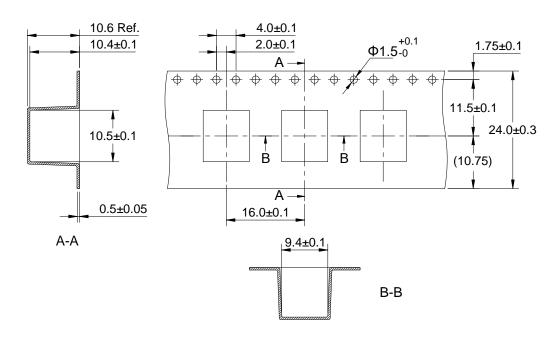
TEL: +86 755 89585372 http://www.codaca.com



# Inductor for Digital Amplifier VSD0910C Series

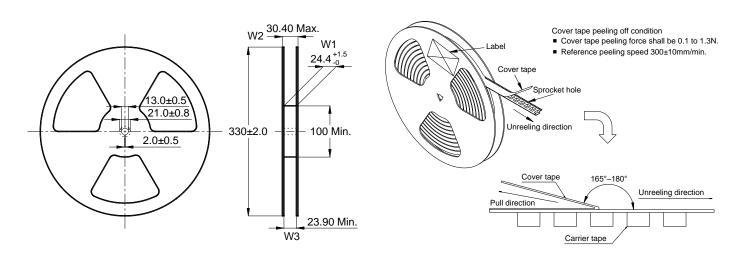
### 7 Packing Specification

### 7.1 Carrier Tape Dimensions (mm)



X Packing is referred to the international standard IEC 60286-3.

### 7.2 Reel Dimensions (mm)



### 7.3 Carton Dimensions and Packing Quantity

■ Inner Carton: 340×340×95mm ■ Out Carton: 360×360×370mm

Product Series	Quantity / Reel	Inner Carton Quantity	Out Carton Quantity
VSD0910C	300pcs	$(300 \times 2) = 600 pcs$	$(600 \times 3) = 1800 pcs$

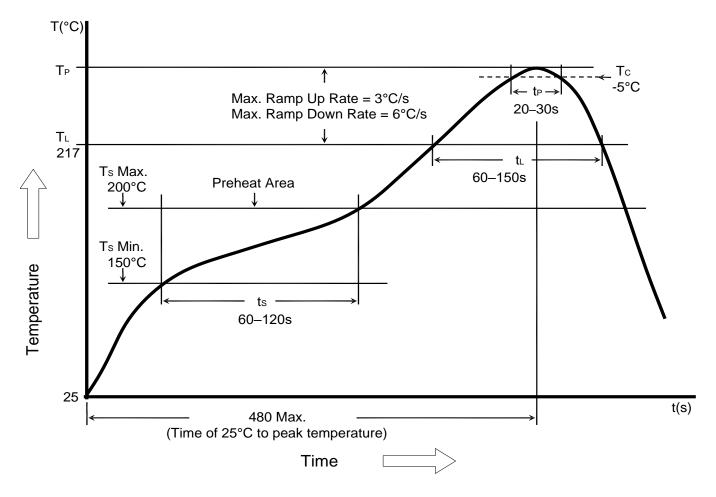
## CODACA ELECTRONIC CO., LTD

TEL: +86 755 89585372 http://www.codaca.com



### 8 Soldering Specification

### 8.1 Reflow profile for SMT components



### 8.2 Classification of peak package body temperature (TP)

	Package Thickness	Package Volume			
		<350 mm <sup>3</sup>	350-2000 mm <sup>3</sup>	>2000 mm <sup>3</sup>	
PB-Free Assembly	<1.6mm	260°C	260°C	260°C	
	1.6 mm - 2.5 mm	260°C	250°C	245°C	
	>2.5mm	250°C	245°C	245°C	

<sup>※</sup> Reflow is referred to standard IPC/JEDEC J-STD-020E.

TEL: +86 755 89585372 http://www.codaca.com



# Inductor for Digital Amplifier VSD0910C Series

### 9 Notice of Use

- Special reminder: circuit design, component placement, PCB size and thickness, cooling system, etc., all will affect the product temperature. Please verify the product temperature in the final application.
- Product in packing storage condition: <40°C: <75% RH. If taken out for use, the remaining products should be sealed in plastic bags and preserved in accordance with the above conditions, to avoid oxidation of terminal (electrodes), affecting soldering status.
- A storage of Codaca Electronic products for longer than 12 months is not recommended. Within other 9.3 effects, the terminals may suffer degradation, resulting in bad solderability. Therefore, all products shall be used within the period of 12 months based on the day of shipment.
- Do not keep products in unsuitable storage conditions, such as areas susceptible to high temperatures, high humidity, dust, or corrosion.
- 9.5 Always handle products with care.
- Don't touch electrodes directly with bare hands as oil secretions may inhibit soldering. 9.6 Always ensure optimum conditions for soldering.
- 9.7 When this product will be used on a similar or new project to the original one, sometimes it might be unable to satisfy the specifications due to different conditions of usage.
- 9.8 This inductor itself does not have any protective function in abnormal condition, such as overload, short-circuit, open-circuit conditions, etc. Therefore, it shall be confirmed that there is no risk of smoke, fire, dielectric withstand voltage, insulation resistance, etc., in abnormal conditions protective devices or protection circuit in the end product.
- Hi-Pot test with higher voltage than spec value will damage insulating material and shorten its life.
- 9.10 If used in potting compound, the magnet wire coating might be damaged, please consult with us.
- 9.11 Refrain from rinsing product. If necessary, please consult with us.
- \*9.12 Codaca Electronic products without "V" prefix are qualified for industrial product requirements, and with "V" prefix are qualified for AEC-Q200, but it doesn't mean that Codaca Electronic products can absolutely meet specific industry norms and quality test standards in automotive electronics or more strict application fields. Codaca Electronic will be exempted from being responsible for the consequences of using Codaca products in automotive electronics or higher application fields related to safety when without being aware of it.